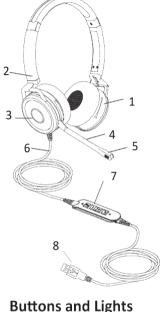




GUV3005 Advanced USB Corded Headset

Quick User Guide



Buttons and Lights

- 1 Mute microphone indicator
- **2** Mute microphone
- 3 Volume control
- 4 Answer/End button
- 5 Off-Hook indicator

Headset Components


- 1 Receiver
- **2** Adjustable headband
- 3 Busy light indicator
- **4** Flexible microphone boom
- **5** Noise-canceling microphone
- 6 Headset cable
- 7 Controller
- 8 USB

Using Your Headset

- 1. Connect your GUV3005 Headset to a free USB port on your PC.
- 2. Make sure that the headset has been selected as the standard audio device in the system control audio settings.
- 3. Check whether you need to adjust these settings to use a headset.



Left or Right Wearing Style



The GUV3005 can be worn on the left or right by flipping the microphone to the other side (235° limit).

To change ears, rotate the microphone boom over the headband to accommodate the left or right ear.

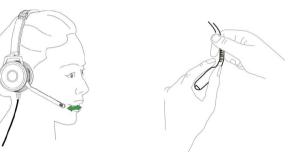
1



Adjust the Headband

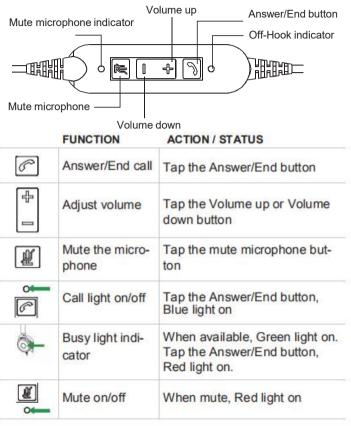
Place the headset receiver to your ears. Adjust the headband until it is comfortable, ideally ensuring that there is virtually no pressure felt on the ears.

Position the Microphone



To avoid low or distorted sound, and to provide clear and crisp telephone calls, the microphone should be positioned within 0.5 inches of your mouth. The microphone boom arm will move in a variety of directions to ensure the best fit.

How to Use the Headset Controller



Turn on/off microphone AGC

For better user experience. you may enable/disable AGC (Audio Gain Control). follow below instructions for Windows:

- 1 Access "Sound Control Panel"
- 2. Go to "Recording" tab and double click on "GUV3005".
- 3. Access to "Custom" tab and check/uncheck AGC. to enable/ disable AGC.

U.S. FCC Part 15 Regulatory Information

This device complies with part 15 of the FCC Rules. Operation is subject to the following two conditions: (1) this device may not cause harmful interference, and (2) this device must accept any interference received, including interference that may cause undesired operation.

Headset Microphone Properties

MAGE

General Listen Custom Levels Advanced

Check Enable

OK

Cancel

Uncheck Disable

Any Changes or modifications not expressly approved by the party responsible for compliance could void the user's authority to operate the equipment.

Note: This equipment has been tested and found to comply with the limits for a Class B digital device, pursuant to part 15 of the FCC Rules. These limits are designed to provide reasonable protection against harmful interference in a residential installation. This equipment generates, uses and can radiate radio frequency energy and, if not installed and used in accordance with the instructions, may cause harmful interference to radio communications. However, there is no guarantee that interference will not occur in a particular installation. If this equipment does cause harmful interference to radio or television reception, which can be determined by turning the equipment off and on, the user is encouraged to try to correct the interference by one or more of the following measures:

-Reorient or relocate the receiving antenna.

- -Increase the separation between the equipment and receiver.
- -Connect the equipment into an outlet on a circuit different from that to which the receiver is connected.
- -Consult the dealer or an experienced radio/TV technician for help.

Precautions

- 1. Always store the headset with the power off and safely protected.
- 2. Avoid storage at extreme temperatures (above 25° C/77°F or below -20°C/-4°F). This may adversely affect the headset.

Grandstream Networks, Inc.

126 Brookline Ave. 3rd Floor

Boston, MA 02215 USA

Voice: (617) 566-9300

Fax: (617) 249-1987

www.grandstream.com

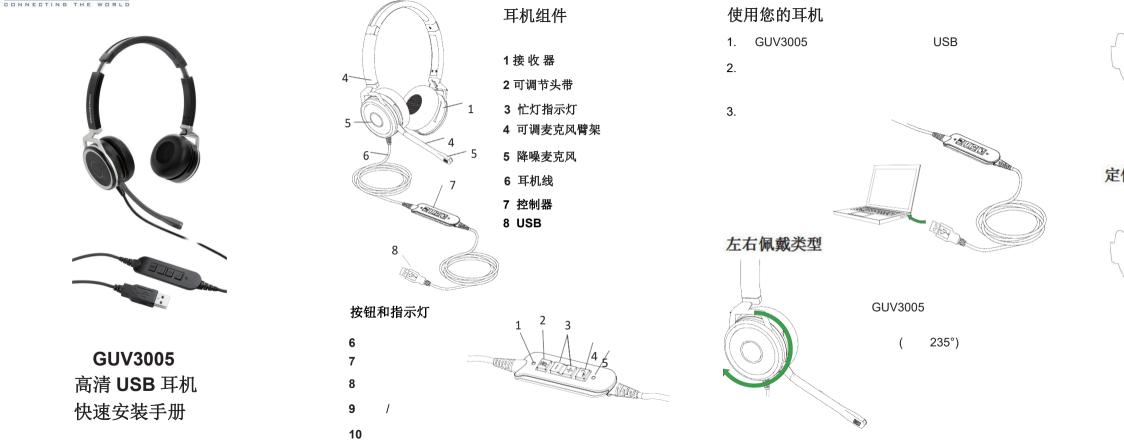
FCC ID: YZZGUV3005



For Certification, Warranty and RMA information, please visit

www.grandstream.com





1



调整头带

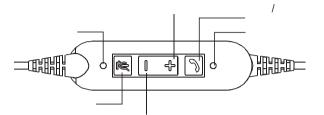






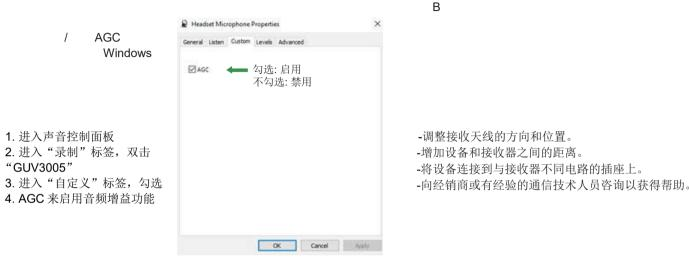
0.5

如何使用耳机控制器





开启/关闭麦克风 AGC



美国 FCC 第15 部分法规信息

本设备符合 FCC 规则的第 15 部分,操作必须符合以下两个条件: (1)此设备不会造成有害干扰。(2)本设备必须能接受任何干扰,包括可能导致意外操作的干扰。

未经履约方的明确许可而进行的任何更改或修改可能会导致用户失去设备操作权限。

预防措施

注意:

 始终在关闭电源并妥善保护耳机的情况下存放耳机。
避免在极端温度(25°C/77°F或低于-20°C/-4°F) 下存放。这可能会对耳机产生不利影响。

FCC

15

4

5

6

Grandstream Networks, Inc.

126 Brookline Ave, 3rd Floor

Boston, MA 02215 USA

电话: (617) 566-9300

传真: (617) 249-1987

www.grandstream.com

FCC ID: YZZGUV3005



相关认证,保修和 RMA 的信息,请访问

www.grandstream.com